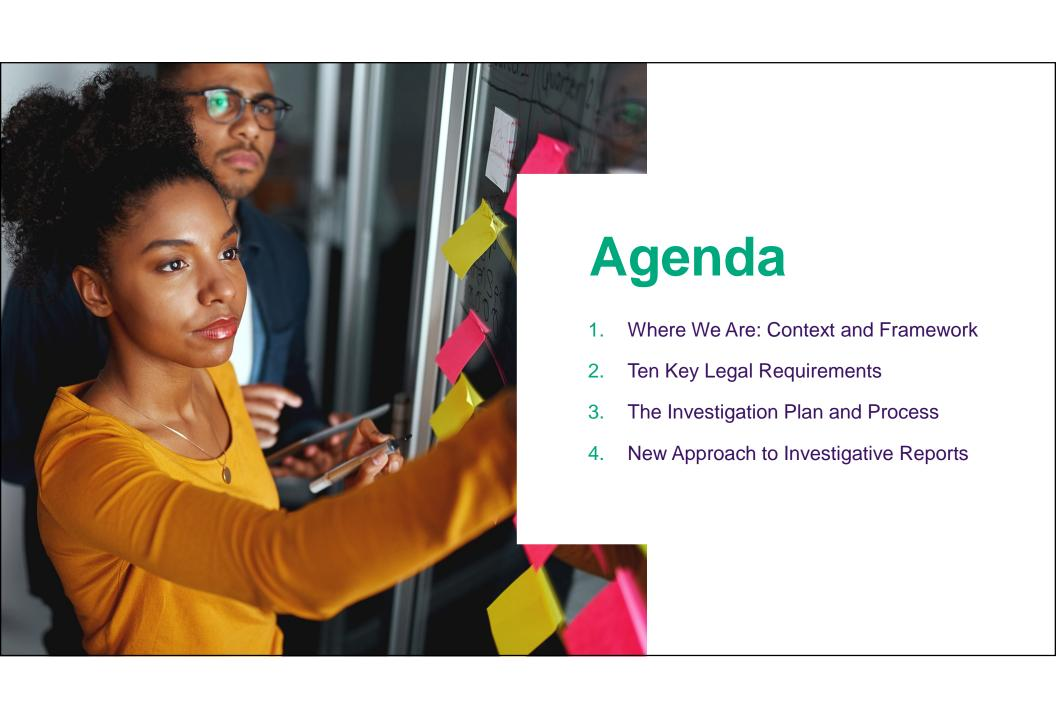
#### **JacksonLewis**

## Conducting a Title IX Sexual Harassment Investigation

© 2021 Jackson Lewis P.C.



#### TITLE IX

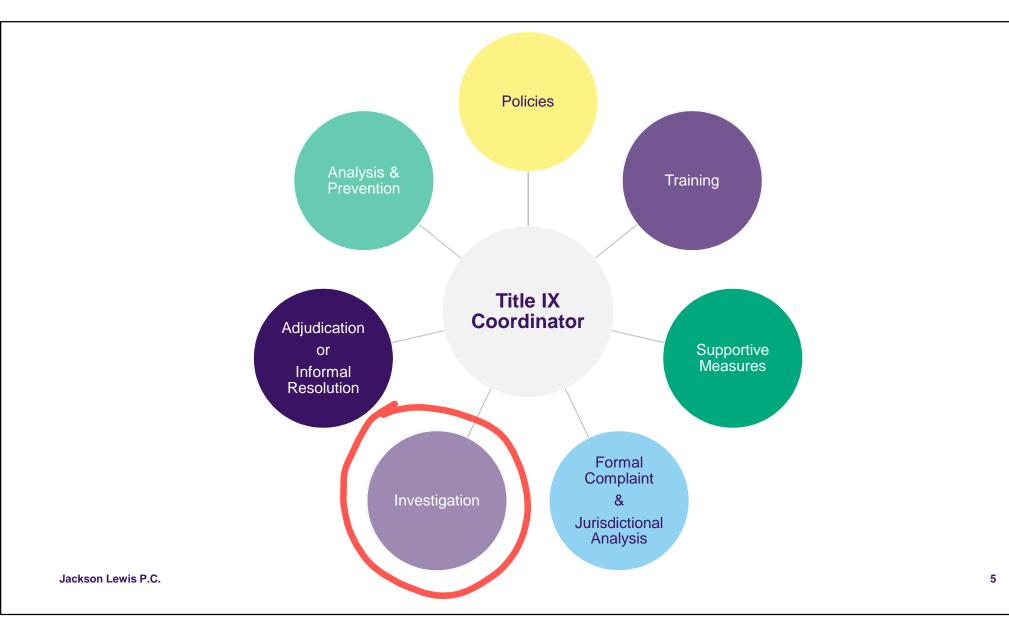
No person in the United States shall, on the basis of sex, be excluded from participation in, be denied the benefits of, or be subjected to discrimination under any education program or activity receiving Federal financial assistance.



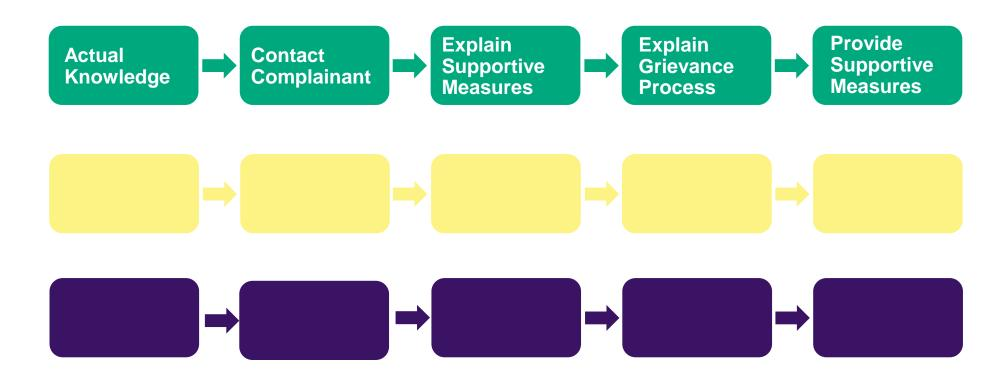
### Title IX's purpose is to remove barriers.

- Prohibitions or Limitations on Participation Based on Sex
- Inequitable support of Men's and Women's Athletics
- Pregnancy Discrimination
- Sexual Harassment
  - Sexual Assault
  - Stalking
  - Domestic/Dating Violence
  - Verbal/expressive





#### **Coordinator Flow Chart**

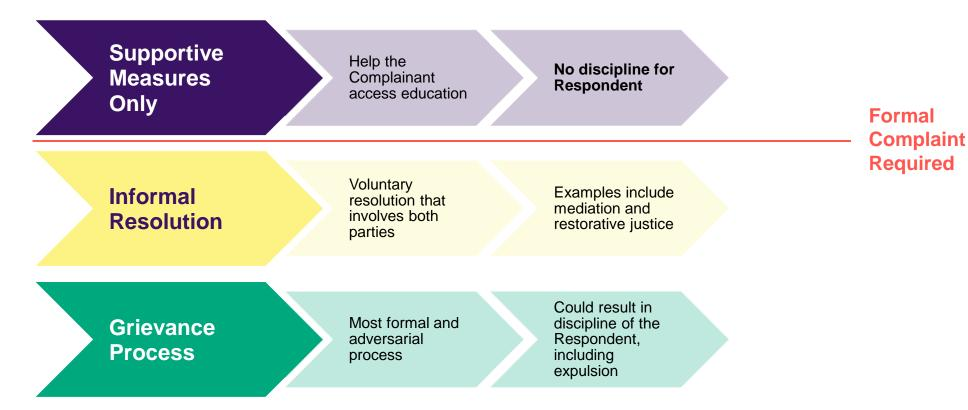


#### Mandatory (Initial) Response to a Report

#### The Title IX Coordinator must promptly:

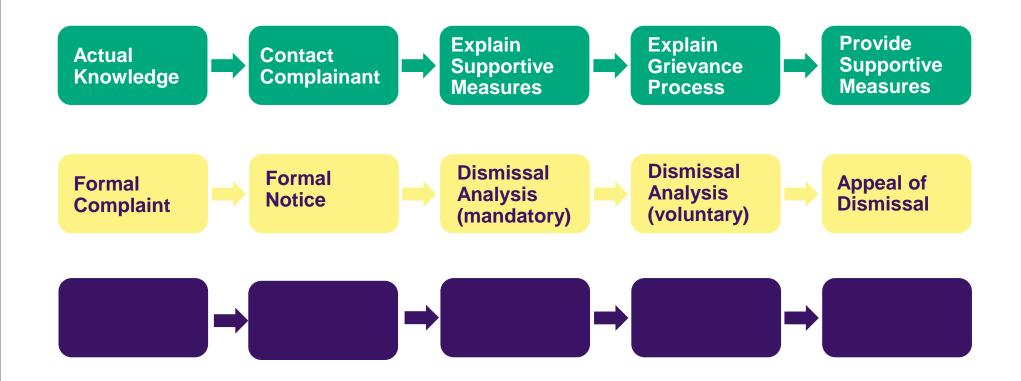
- Contact the Complainant to discuss the availability of supportive measures,
- Inform the Complainant that supportive measures are available whether they file a Formal Complaint or not,
- Consider the Complainant's wishes with respect to supportive measures, and
- Explain the process for filing a Formal Complaint, the grievance process, and any informal resolution options.

#### **Three Possible Paths**



<sup>\*\*</sup>The decision of which path to take is driven primarily by the Complainant.\*\*

#### **Coordinator Flow Chart**



#### **Formal Notice to All Parties**

- Explanation of grievance process and informal resolution
- Sufficient details of allegations (who, what, when, where)\*
- Presumption of non-responsibility; determination made at conclusion of process
- May have an advisor of choice who may be an attorney
- May inspect and review evidence
- Note any "false statement" rule in code of conduct
  - Materially false statement made in bad faith
  - By itself, an adverse determination does not support a charge of making false statements

\*If additional allegations will be investigated, supplemental notice must be given

No Surprises

Jackson Lewis P.C.

10

#### **Two Buckets**



#### Title IX Sexual Harassment (TIXSH)

Forms of harassment on the basis of sex that fall within the Final Rule's definition of Sexual Harassment and jurisdictional scope. These cases must be handled in accordance with the 2020 Regulations.

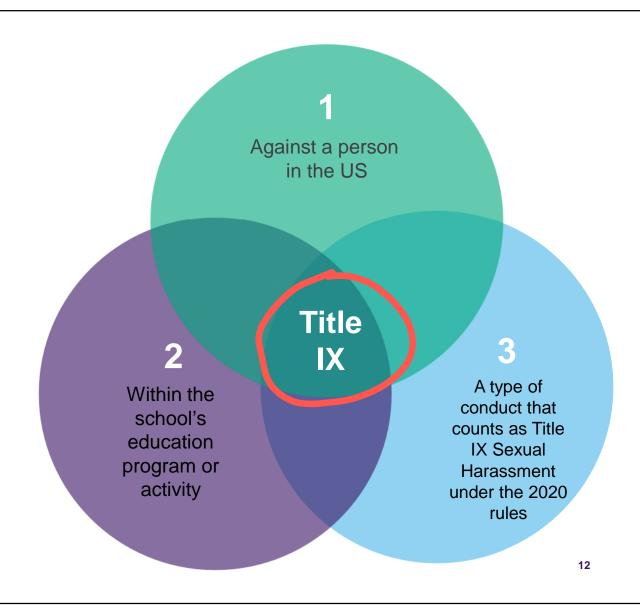
#### Other Sexual Harassment (OSH)

Forms of harassment on the basis of sex that do not fall within the Final Rule's definition of Sexual Harassment and/or jurisdictional scope.

Schools may decide for themselves how to handle OSH cases.

### Mandatory Dismissal (& Referral?)

- If a Formal Complaint lacks any one of three key elements, it must be dismissed as a Title IX matter
- The conduct may be investigated and disciplined as a violation of some other rule as the school sees fit



#### Within the School's Education Program or Activity



#### **Locations**

Residence halls Classrooms Campus grounds Greek houses

#### **Events**

School sporting events School festivals

#### **Circumstances**

Athletics Extracurriculars Clinics/Internships



Private off-campus housing

Off-campus bars or restaurants

Off-campus parties

Personal travel

### Conduct that "counts" as Title IX Sexual Harassment under the 2020 Regulations

### Three Categories

Sexual Assault
 Dating and Domestic Violence
 Stalking

**Clery Act Conduct** 

2. A school employee conditioning the provision of an aid, benefit, or service on participation in unwelcome sexual conduct

**Quid Pro Quo** 

3. Unwelcome expressive\* conduct determined by a reasonable person to be so severe, pervasive, and objectively offensive that it effectively denies equal access to the school's education program or activity

Level 4
Expressive
Conduct

<sup>\*</sup> Expressive: verbal, written, electronic, body language



All sexual misconduct sorted as TIXSH or OSH



#### **Title IX Regs**

Sexual Harassment can be disciplined only after a **formal grievance process**, including

- Official investigation, and
  - Hearing

#### **School Procedures**

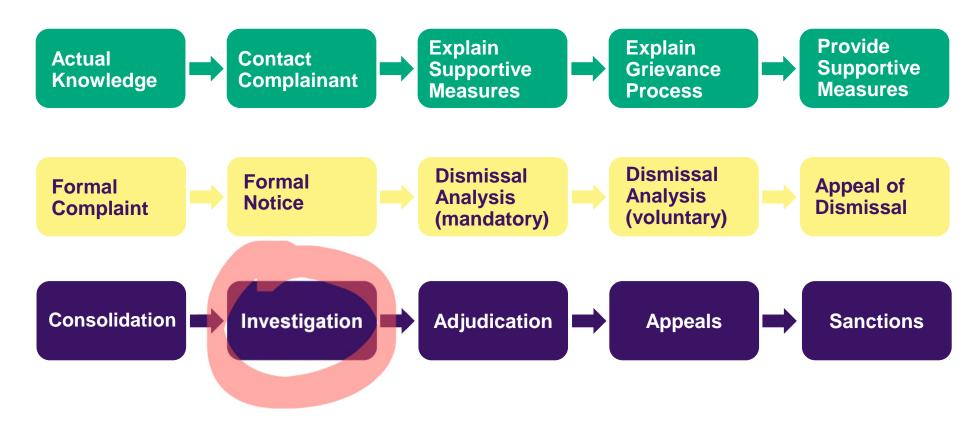
Sexual Harassment can be disciplined as the school sees fit, including:

- After an official investigation and hearing OR
- Some other process

### Sexual Harassment cases are formally investigated under 3 circumstances:

- It has been determined that the allegations, if true, would constitute Title IX Sexual Harassment (TIXSH).
- It has been determined that the allegations, if true, are "Other Sexual Harassment" and do not constitute TIXSH, BUT the institution's policies and procedures call for investigation of this type of alleged incident.
- A determination as to whether the allegations, if true, would constitute TIXSH or OSH has yet to be made. Under this circumstance, an investigation may be necessary to determine whether the alleged conduct qualifies as TIXSH or OSH.

#### **Coordinator Flow Chart**



#### The Investigator's Role

Plan Investigation

Calendar Investigation Log **2.**Collect
Evidence

Witness Interviews, etc.

Sort Evidence

Relevance Decisions Summarize Evidence

Investigative Report

# Ten Key Requirements Of Title IX Sexual Harassment Investigations Under the Law



#### 10 Key Legal Requirements

- Investigators are not the decision-makers.
- 2. Parties are entitled to notice of all interviews.
- An advisor may be present at all meetings.
- New notice is required for new allegations.
- 5. It is the school's (i.e. your) job to collect evidence.
- 6. Parties may freely gather and present evidence.
- Parties may freely discuss the allegations.
- Parties may inspect and review relevant and directlyrelated evidence.
- 9. The investigative report fairly summarizes relevant evidence.
- 10. Investigators may be questioned at the hearing.



### Investigators are not the decision-makers





### Parties are entitled to notice of all investigative interviews

- The notice **must** be in writing
- The notice must include
  - Date
  - Time
  - Location
  - Participants
  - Purpose
- The party must have "sufficient time to prepare to participate"
  - At least 24 hours recommended
- Practice tips
  - The notice should be a standardized form.
  - Email has significant advantages
  - Communicate directly, but copy the Title IX Coordinator



### An advisor may be present at all meetings

The School Must	The School May
Send evidence and the investigative report to advisors	Send all other communications to the party only
Allow the advisor to be present at all meetings, interviews, etc.	Communicate notice to the party only and rely on the party to notify their advisor
Treat the parties and their advisors equally	Apply (equal) restrictions to the role of the advisors

- Most advisors (including attorneys) play a constructive role
- Clear, written expectations for advisors create the right foundation
- Have a plan for the rare problematic advisor

#### All-Purpose Plan for Dealing with Problematic Advisors

#### Take Charge • Expect Testing • Don't Argue

- Know the rules for advisors and have two copies of them.
- Run the meeting.
- If the advisor tests for a boundary, show them there is a boundary.
- "I'd like to draw your attention to (provision). Please (follow that rule)."
- "I'd like to again ask you to (follow the rule). If (this) continues, I will have to stop the interview and continue it at another time."
- "Due to continued (rule violations), I am going to stop the interview at this time. The Title IX Coordinator will be in touch about next steps."



### New notice is required for new allegations

- As the investigator, make sure you have a copy of the initial notice
- The notice should contain:



- Identities of the parties involved
- The conduct allegedly constituting Sexual Harassment
- The date and location of the alleged incident
- Be aware of any new incidents, new parties, new types of Sexual Harassment, new dates, new locations
  - Information from Complainant
  - Information from witness
  - Information from Respondent
  - Information from non-testimonial evidence
- Notify the Title IX Coordinator promptly
- Get a copy of the new notice
- Repeat

#### **New Notice Potentially Required?**



A Complainant tells you that prior to sexually assaulting her, her boyfriend repeatedly slapped her.

A Respondent tells you that he didn't sexually harass the Complainant, but the Complainant did sexually harass him. In reviewing social media posts received by the Complainant, you see that the Respondent's friends followed her lead in sending harassing correspondence.

#### **YES**

Potential New Form of Conduct

#### YES

Potential New Respondent

#### YES

Potential New Respondents

A Complainant who says she was sexually assaulted at a fraternity house provides more details about the incident, including that the assault occurred in the basement.

NO

**Initial Notice Sufficient** 

A new witness is identified and reveals that he has video footage of the Complainant and Respondent at the party where the incident allegedly took place.

NO

**Initial Notice Sufficient** 

Jackson Lewis P.C.

26



#### It is the School's (i.e. your) job to collect evidence

**Party:** I guess there must be a police report,

because I called the police that night.

**Investigator:** Great. If **years** et a copy, we

will definite the will definite the report.

**Investigator:** Great. We would like to get that. Do

you remember the name of the officer?



### Parties may freely gather and present evidence

Party: Here – I asked all my friends who were

there to write down what they saw and

sign the statement.

**Investigator**: We need to be the ones to collect

evidence vou ink someone is a

witness, just his or her

name, and we'll take it from there.

Investigator: Thanks. Do you have phone

numbers for these people?



### Parties may freely discuss the allegations

**Party:** I'm going to get together with my friend to

compare our memories of that night.

**Investigator**: Don't do that, It muld interfere with your

independer allections. Don't talk to your friend about the investigation at all.

**Investigator**: You're free to do that if you choose.

Just be aware that you and your friend

could each be asked if you discussed your

testimony in advance.



### Parties may inspect and review relevant and directly-related evidence

Investigators
Collect
Evidence

Prior to finalizing the report

- A. Relevant
- **B.** Directly Related
- C. Not Even Directly Related

Parties Review Evidence

Ten days to submit a written response

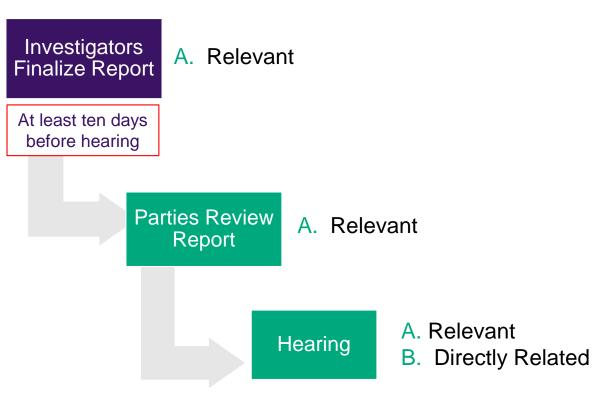
- A. Relevant
- B. Directly Related

Investigators Finalize Report

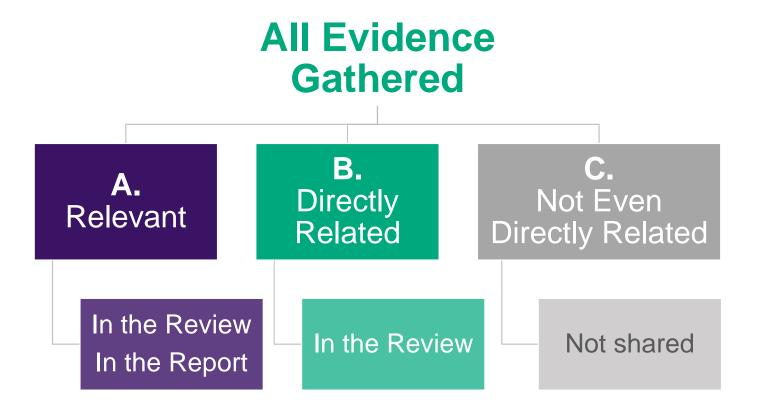
A. Relevant



### The investigative report fairly summarizes relevant evidence



#### **Sorting Evidence**





### Investigators may be questioned at the hearing

- Hearings may be virtual, but they must be live, i.e. everyone can see and hear one another in real time.
- Investigators should be prepared to attend the hearing if called as witnesses.
- At the hearing, both the decision-maker(s) and the parties' advisors may ask questions of the investigators.

#### **Example Questions**

- The Complainant gave you a list of ten possible witnesses. Why did you only interview five of them?
- Did you check university security cameras for footage related to the incident?
- How long did you spend interviewing each party?
- Why didn't you include the parties' texts of March 15 in the investigative report?
- Why did you include the parties' texts of March 15 in the investigative report?

#### **Tips for Success**

- Review your notes and investigation log prior to the hearing.
- Answer directly and nondefensively.
- Remember that your role is to collect and organize evidence, not to draw conclusions or make determinations.
- Remain objective and unbiased.

# The Investigation Plan and Process

#### **Purpose of Investigation**

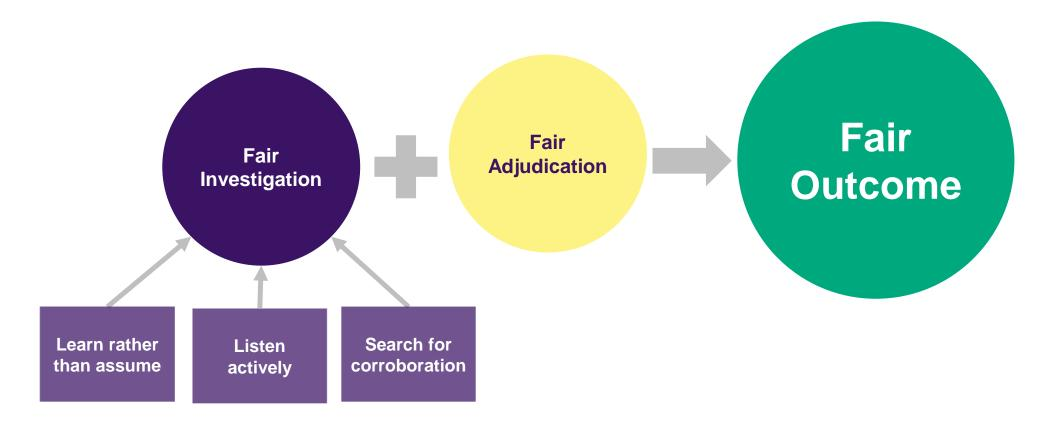
To collect, sort, and summarize evidence




the decision-maker can determine whether the Respondent should be held responsible for the alleged conduct



# **Two Separate Roles**





#### What do adjudicators need?

- Clear list of policy violations at issue based on alleged conduct
- Clear sense of each party's narrative/perspective
- Clarity on which facts are disputed and which facts are undisputed
- Clear understanding of what evidence was collected and what evidence (if any) was unavailable

# **Inculpatory and Exculpatory Evidence**

#### **Inculpatory**

Evidence that tends to establish or support the assertion that the Respondent did commit the alleged conduct

Example: A screenshot of a Snapchat message sent from Respondent to Complainant 3 days after the incident saying, "Hey, I'm really sorry about Saturday night. I had way more than I've ever had to drink, and I shouldn't have forced myself on you."

#### **Exculpatory**

Evidence that tends to establish or support the assertion that the Respondent did not commit the alleged conduct

Example: A screenshot of a Snapchat message sent from Complainant to Respondent the day after the incident saying, "Heyyy, I can't stop thinking about the party yesterday. I know I said I wanted to have sex, but I just don't feel like myself now and hate that what we had feels like a one-night stand."

# The Four Stages of Investigation

# STAGE 1 Plan

- ✓ Refresh on procedures, policies, and values
- ✓ Create investigation plan, calendar, and log

# Collect Evidence

- ✓ Interview Complainant, Respondent, and other witnesses
- ✓ Collect other forms of evidence

# STAGE 3 Sort Evidence

- ✓ Classify evidence as relevant, directly related, or not directly related
- ✓ Provide evidence to parties and consider their responses

# Stage 4 Summarize Evidence

- ✓ Create report
- ✓ Provide report to parties and decision-makers

#### **Procedures**

Review your school's Title IX grievance process, paying particular attention to the aspects of the process for which you are responsible.

# Plan

#### **Policies**

To the extent the prohibited conduct has been identified, review your school's definition of that conduct and list the elements.

#### **Values**


#### Remind yourself of:

- Your role (to gather information)
- Your attitude (objective, neutral, fair)
- Your goal (organized, thorough collection)
- The humanity of the parties (trauma, anxiety)

# **Critical Importance**of Prohibited Conduct Definitions

Whether the Respondent's conduct violated school policy is the central issue.

Relevant definitions should be referred to often and guide investigator and adjudicator actions.



#### Start With the Official Definition

# **Fondling**

The touching of the private body parts of another person for the purpose of sexual gratification, forcibly and/or against that person's will or not forcibly or against the person's will in instances where the victim is incapable of giving consent because of their youth or because of their temporary or permanent mental or physical incapacity.

# **Identify the Elements**

1.	Touching
2.	private body parts of another person (private part(s):)
3.	For the purpose of sexual gratification
4.	Forcibly and/or against that person's will
Or	
4.	Where the victim is incapable of giving consent because of their youth
Or	
4.	Where the victim is incapable of giving consent because of their temporary or permanent mental or physical incapacity

#### Start With the Official Definition

# **Stalking**

Engaging in a course of conduct based on sex directed at a specific person that would cause a reasonable person to fear for their safety or the safety of others or suffer substantial emotional distress.

# **Identify the Elements**

# **Stalking**

- 1. □ Engaged in course of conduct based on sex \_\_\_\_\_
- 2. □ Directed at a specific person
- 3. ☐ That would cause a reasonable person to:
  - A.

    ☐ Fear for their safety
- Or E
  - ☐ Fear for the safety of others
- Or C
  - ☐ Suffer substantial emotional distress

## **Create Investigation Plan & Calendar**

#### Plan

- √ Number of Complainants
- √ Number of Respondents
- √ Form(s) of misconduct
- √ Number of incidents
- √ Seriousness and complexity of case
- ✓ Estimated number of witnesses.

Estimate time needed to complete collection and sorting of evidence

#### Calendar

- +10 days (required) for parties to review & respond to evidence
- +5? days (discretionary) to finalize investigative report
- + more time for parties to review and respond if additions made?
- +10 days (required) for parties to review report prior to hearing

Share tentative calendar with Title IX Coordinator to set target date for hearing

## **Your Investigation Log**

What: A simple record of your investigatory activities, from the day you get the case until the

day you send out the investigative report

Where: Your school's project management software or OneNote, Excel, or whatever program

works for you

Who: Mostly just for your own reference, but this is a work document that could be viewed

by others

What should be logged?

Formal Notices	Communications with Witnesses	Receipt/Collection of Evidence
Meetings & Interviews	Delays	Unsuccessful Searches for Evidence

# Sample Investigation Log: Smith/Jones Case

Date	Activities	Evidence Notes
3/15/21	Met with TIXC. Set up case file and drafted plan. Left voicemail messages for Complainant Smith and Respondent Jones.	
3/16/21	Talked to Smith and set interview for 3/23/21. Sent notice via email. Left second voicemail for Jones.	
3/17/21	Reached out to witnesses named in complaint: Garcia, Croley, Mader via email. Sent email to Jones.	
3/18/21	Heard back from Jones via phone. Set interview for 3/24/21. Sent notice. Phone interview with Mader.	Mader to email photos.
3/19/21	Checked with G. Gilroy in Campus PD re security footage of Bishop Hall. No dice. No cameras inside or out.	
3/22/21	Emailed Mader photo reminder. Phone interview with Garcia. Received packet of print outs from Jones.	Packet from Jones in bottom right file drawer
3/23/21	Zoom interview with Smith. Learned from TIXC that Croley is out on medical leave; unavailable until 3/29/21.	Recording of interview stored in BaseCamp case folder

# Plan

### Sample Update Email: Smith/Jones Case

From: Sarah Ford Neorr

Sent: Friday, March 19, 2021 5:12 PM

To: Title IX Coordinator

**Subject:** Smith/Jones update of 3/19/21

I've made contact with both Smith and Jones. Based on my initial review, I think that I can circulate the evidence to the parties by April 5. Should be safe to shoot for a hearing in early May. FYI, Smith mentioned she is going to call you – she needs help identifying an advisor.

.....

**Subject:** Smith/Jones update of 3/26/21

Per our call, Jones has an attorney, and we had to push that interview to 3/31 to accommodate scheduling conflicts. Can you help me get in touch with Professor Croley when she comes back from medical leave on 3/29/21?

-----

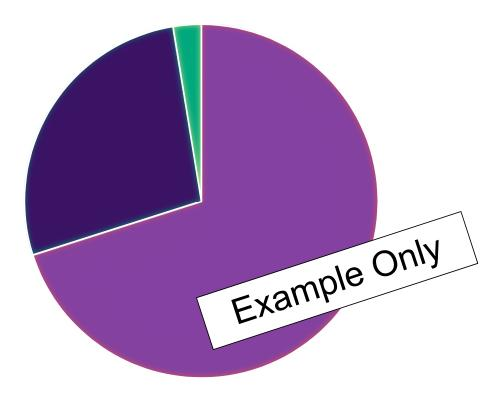
**Subject:** Smith/Jones update of 4/2/21

Jones interview completed. Still on track to have the evidence ready to go out this coming Monday. Parties' responses will be due 4/14. Does the evidence get sent out by me or you?

#### **Forms of Evidence**

Testimonial Documentary Physical

# Collect Evidence





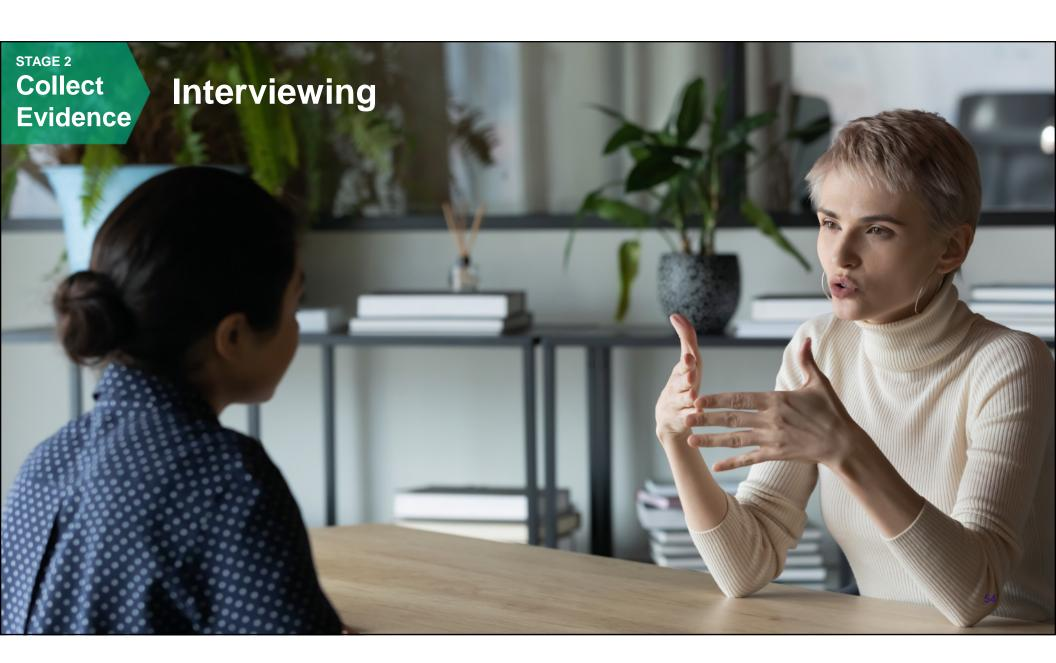
# **Types of Documentary Evidence**

Police reports and Campus security reports	Social media posts	
Hospital/medical reports	Photographs and videos	
Academic and attendance records	Journal and diary entries	
Security video tapes	Disciplinary records	
Building entry/exit logs	Texts, emails, and voicemails	

# The Importance of Corroboration

Corroboration
=
confirmation
from another
source

What information / source could confirm or rebut key aspects of a party's statement?



# **Your Interviewing Persona**







Anticipate fear, embarrassment, and confusion

Develop rapport to put the interviewee at ease

**Notes on Tone** 

Ask tough questions directly, but without hostility

Be calm and matter-of-fact about explicit content



Be discreet

Choose venue (In person, Video call, Telephone)

If party, send formal notice

Figure out recording

Consider a partner if possible

Draft an interview outline



#### **Your Interview Outline**

- Enough detail to free your mind, but not an exact script
- List (with checkboxes!) the information you need to convey
- Include the elements of the policy violation(s) and brainstorm questions to explore each one
- Think about what the adjudicators would want or need to know



## **List the Information You Need to Convey**



# **Small Group Discussion**

List three questions you have been asked and the answer you gave (or wish you had given!). If you're new, list three questions you worry about being asked. Share with the group.

# **Practice Tip**

Keep a "bank" of common questions and effective responses.



# Include the elements of the policy violation(s) and brainstorm questions to explore each one

#### **Level 4 Sexual Harassment**

Unwelcome expressive conduct determined by a reasonable person to be so severe, pervasive, and objectively offensive that it effectively denies equal access to the school's education program or activity

#### Dig deep into details of the conduct

What exactly was said/done?

How many occasions?

How frequently?

What was the context?

How did you respond?

#### And the impact of the conduct

Was it offensive to you? If so, how?

Did it impact you? If so, how?

How did school go for you after the incident? Any effect on your grades? Attendance? Ability to focus?

How (if at all) would your experience at school have been different if this never had happened?

Think about what the adjudicators would want or need to know

Opportunity/capacity to observe event

Consistency with other evidence (including prior statements)

Stake in the outcome/motive to lie

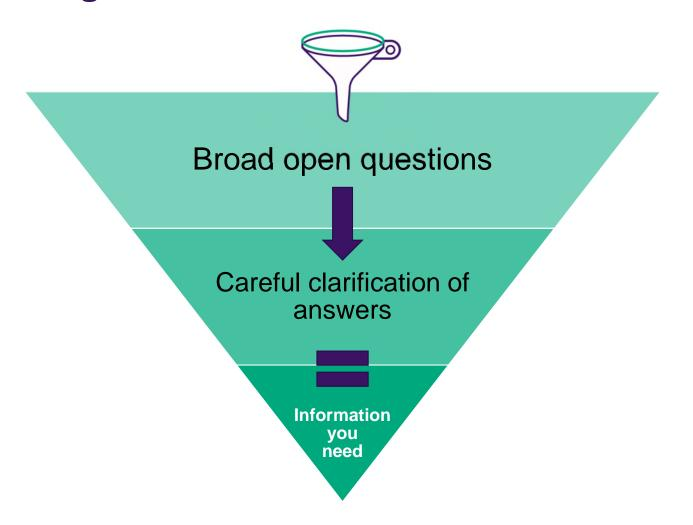
Plausibility/Improbability of account

Specificity v. vagueness

Willingness to share texts, etc.

Corroborating evidence

## **Asking Questions: The Interview Funnel**



#### **Helping the Funnel Flow**



Allow time for the interview to wander.



DO NOT Take charge immediately. Allow the witness to narrate without interruption. Clarify what you need to when their narration is complete. If the flow is interrupted, use open-ended questions to get it restarted.



Ask open-ended questions to obtain detailed information. Also, use specific, precise, closed questions to get a precise answer when appropriate.



Be accusatory or judgmental. Minimize negative reaction cues.



## **Useful Open Questions**

Let's talk about what you remember from that night...

How did you feel about...?

What did you do after...?

What happened next?

What did you mean when you said...?

You mentioned that... can you tell me more about that?

**How** did you become involved in...?

What is your understanding of...?



#### **How to Ask Questions**



#### Ask how interviewee is defining words

You said the Respondent acted "crazy." In what sense?


#### Push beyond euphemisms

When you said you could tell that the Complainant "wanted to get with" you, what did you mean by that?

#### "Exhaust" each topic

Is there anything we haven't covered about the time in the park that you think would be helpful for me to know?

#### **How NOT to Ask Questions**



#### Avoid compound questions

Did you give a clear answer or did you just leave it open ended?

#### Avoid unfamiliar words and legal terminology

Have you ever been through an adversarial adjudication process before?

#### Avoid editorializing and personal comments

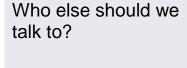
Ugh – that is just nasty.

This is so typical of Kappa Alphas.

Something similar happened to me when I was about your age...



## **Handy Questions & Statements to Include**



Have you spoken/texted with anyone about this or posted anything about this online?

Have you been affected by this? If so, how?



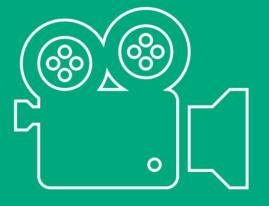
How did you communicate what you wanted to [the Respondent]?

How did you know your actions were ok with [the Complainant]?

Why do you think [name's] version of this is different?

If I ask a question that is confusing, just let me know.

It's okay to say that you don't know how to answer a question, or that you can't remember clearly. How confident are you about that – a little confident, somewhat confident, or totally confident?



# Interviewing the Parties

## **Big-Picture Take-Aways**

- 1. Being "neutral" doesn't mean you can't sympathize with legitimate concerns or compellingly articulate the school's values.
- 2. Try to perceive the underlying concern that motivates questions or comments and to address that underlying concern.
- If someone expresses skepticism or worries about bias, take the opportunity to address those issues head-on and to reiterate the school's commitment to fairness.



#### From Oral Interview to Written Document

#### Notes v. Transcription v. Recording

- Two person team
- Voice-to-Text Technology
- Recording

# The Write Up – Some Recommendations

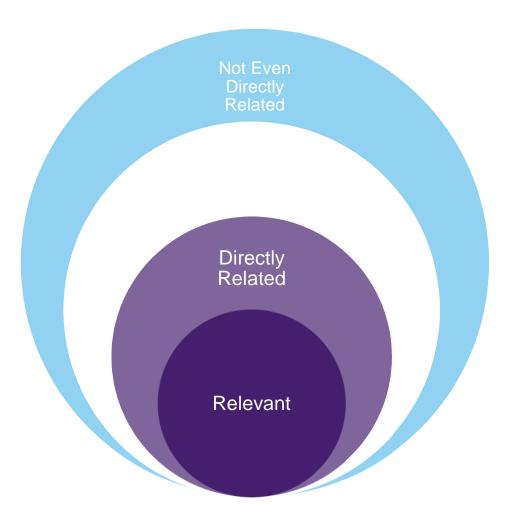
- ☐ Write-up of interview immediately afterwards
- ☐ Third person v. first person
- ☐ Prioritize information that relates to elements
- ☐ Focus on key areas where facts are disputed
- ☐ Review interview write-up with interviewee
  - ☐ Importance of documenting any changes!

#### The Ideal Product

#### A first-person statement that:

- 1. Clearly and concisely tells the story
- 2. From the perspective of the party or witness
- 3. With particular focus on disputed facts and the elements of the alleged policy violation(s)
- 4. Without including privileged or irrelevant information

# STAGE 3 Sort Evidence



## What do those terms mean? Good question...

#### Relevant

Information that makes a material fact more or less likely to be true. A material fact is of consequence to the decision at hand: Whether the Respondent should be held responsible for the alleged conduct

# Directly related

Information that has a clear relationship to the allegations at issue but does not make a material fact more or less likely to be true

# Not even directly related

Information that has no or only an indirect relationship to the allegations at issue

### **Example**

Complainant alleges that following their break up, Respondent relentlessly called, emailed, and texted him, threatening to accuse him of sexual assault and/or harm herself if he did not meet with her to discuss their relationship. Complainant says that Respondent stations herself to intercept him on campus between classes, has followed him in her car on at least two occasions, and has contacted a woman he is casually dating with disturbing messages.

Relevant

Complainant's and Respondent's class schedules

Directly related

Complainant and Respondent dated for approximately eight months before breaking up

Not even directly related

The woman that the Complainant is casually dating is on academic probation



## **Example: Identifying material facts**

A Complainant says that he was stripped naked and sexually abused after passing out at a party around 2am. One of the Respondents says he is not responsible – he left the party before midnight.

#### Material fact at issue:

The Respondent was still at the party at 2am.

Relevant information makes the material fact more or less likely to be true:

- Photos of Respondent at the party
- The Respondent's ATM receipts for the night of the party
- Security camera footage of the exterior of the building where the party took place
- Witness statements from people at the party
- Witness statements from Respondent's roommates
- The Respondent's text messages on the night of the party



## **General Principles of Sorting Evidence**

Intent of the rules is to provide the parties with access to all the relevant evidence

- Philosophy: Increased Access = Increased Fairness
- No party should be surprised at a hearing with information that was known to the investigators but not shared with them

Parties should have access to the "directly related" evidence just in case

- There may be legitimate disagreements about what is relevant
- Allowing the parties to review directly-related evidence (and having the directly-related evidence available at the hearing) gives each party a chance to argue that the information **is** relevant

Schools cannot decide to categorically exclude certain types of evidence

- Character evidence, lie detector tests, expert witnesses, prior disciplinary history, etc.
- May be deemed not relevant on a case by case basis



#### **Two Kinds of Evidence are Off Limits**

- Don't access, consider, disclose, or otherwise use a party's records that are made by a physician, psychiatrist, psychologist, etc. without voluntary written consent to do so for the grievance process.
- Don't require, allow, rely upon, or otherwise use or seek disclosure of information protected under a legally recognized privilege unless the privilege has been waived.



# One Kind of Evidence is Automatically Not Relevant



#### THE RAPE SHIELD RULE

Questions and evidence about the Complainant's sexual predisposition or prior sexual behavior are not relevant

#### **Exceptions:**

- 1. Offered to prove that someone other than Respondent committed the conduct
- 2. Concern specific incidents of prior sexual behavior with Respondent and offered to prove consent

In contrast, questions/evidence about **Respondent**'s sexual predisposition or prior sexual behavior *may* be relevant.

#### Is the Evidence Relevant?



Complainant alleges that the Respondent penetrated her with his fingers while she was incapacitated. Respondent's friend shows you all the Instagram posts Complainant made throughout that evening. YES
Material Fact:
Incapacitation

Employee Complainant alleges that the Respondent, his supervisor, has been sexually harassing him. Respondent provides information that she recently put the Complainant on a performance improvement plan.

YES

Material Fact: Motivation to lie

Complainant alleges that the Respondent circulated a topless photo of her with the caption "Dumb Cow" to other members of their sorority. She provides a screenshot showing that the Respondent previously circulated an unflattering picture of another student with the caption "Fat Bitch."

YES
Material Fact:

Complainant alleges that Respondent intentionally smacks and grabs his genitals when they are on the practice field. A third player on the team tells you that both Complainant and Respondent smoke marijuana.

NO

Pattern

Complainant alleges that Respondent stalked her last semester, causing her significant fear and distress. Respondent asks to see Complainant's grades because he suspects (correctly) that she made a 4.0.

YES
Material Fact:
Distress

Jackson Lewis P.C.

79



#### How is the Evidence Shared

Sent to party and advisor (if they have one)

- Directly related
- Relevant
  - Including witness statements

Check in with Title IX Coordinator before sending

Need for advisor NDAs?

Software to protect from easy forwarding/posting

# A New Approach to Investigative Reports

# STAGE 4 Summarize The Investigative Report Evidence

# Minimize Conclusion Drawing in the Report

Raul showed us texts and time-stamped photos that were consistent with his timeline of the weeken. Ashton gave two different timelines of the weekend and said he had accidentally deleted an his texts. Raul's account is more credible.

The parties most likely had sex prior to going out for pizza. Connor was confident that they had sex prior to leaving the apartment. Liv throught it was afterwards, but said her memory wasnevery clear.

STAGE 3

Summarize

Evidence

## **NOT** in the Investigation Report

- Legal jargga
- References to legal consultation
- Physical descriptions of the parties (unless directly relevant)
- Personal opinions/value judgments
- Conclusions that should be made by the adjudicators

# STAGE 3 Summarize Evidence

# A New and Easier Approach!

#### The Sustained Excellence Method

An investigative report has to meet two standards.

One is imposed by law: The school must "create an investigative report that fairly summarizes the evidence."

The other is practical. The report should give the adjudicators (and the parties) a good understanding of the case so that they can hit the ground running, focus on the thorny issues, and make the tough decisions.

Investigators aren't really supposed to be in the business of drawing conclusions, weighing evidence, or determining whether witnesses are credible.

And there's no requirement that the report be some kind of narrative or legal brief.

So minimize writing – with the important exception of the witness statements – and make the report a compendium of simple forms and lists.

# Stage 3 Summarize Evidence

## **Investigative Report Table of Contents**

Section 1 Key Data Sheet

Section 2 Description of the procedural steps

Section 3 Party and witness statements

Section 4 Description of other evidence (attach or provide link), including the source and date received

#### **Section 1: Investigative Report Key Data Sheet**

Date of report	April 21, 2021
Title IX Coordinator _	Josh Whitlock
Investigator(s)	Sarah Ford Neorr and Laura Ahrens
Complainant(s) _	Madison Smith, Student, Class of 2023
Respondent(s) _	Jamie Jones, Student, Class of 2022
Allegation(s)	Stalking
Date(s) of alleged Incident(s)	January 31, 2021

#### Section 2: Investigative Report Procedural Description (p. 1 of 3)

PROCEDURAL STEP	DATE/ADDITIONAL INFORMATION	DOCUMENTS (IF ANY)
Date of Formal Complaint	March 1, 2021	Tab 2.1
Notice of Allegations provided to parties	March 4, 2021	Tab 2.2
Amended notice	N/A	
Initial dismissal analysis	Completed March 8, 2021	
Initial dismissal result	Dismissed in part and referred to student conduct	Tab 2.3
Dismissal notice to parties	March 8, 2021	Tab 2.4
Dismissal appeal	Filed by Complainant on March 10, 2021	Tab 2.5
Dismissal appeal result	Denied by S. Friedfel on March 12, 2021	Tab 2.6

#### Section 2: Investigative Report Procedural Description (p. 2 of 3)

PROCEDURAL STEP	DATE/ADDITIONAL INFORMATION	DOCUMENTS (IF ANY)
Interviews	Madison Smith – March 19, 2021	Tab 2.7
	Jamie Jones – March 24, 2021	Tab 2.8
	Carmen Escobedo – March 22, 2021	
	Akela Appleberry – March 22, 2021	
	Jonathan Irving – March 25, 2021	
Site visit(s)	N/A	
Other methods used to gather evidence	Parties/witnesses asked for electronic communications and social media posts	Tab 2.9
	Residence hall security camera footage requested from campus police	Tab 2.10

#### Section 2: Investigative Report Procedural Description (p. 3 of 3)

PROCEDURAL STEP	DATE/ADDITIONAL INFORMATION	DOCUMENTS (IF ANY)
Relevant/DR evidence provided to parties	March 31, 2021	
Responses (due in 10 days)	Received from Jamie Jones on April 9, 2021	Tab 2.11
	No response received from Madison Smith as of April 10, 2021	
Investigative Report provided to parties (at least 10 days before hearing)	Posted to SecureView on April 21, 2021	
Responses to Investigative Report	Received from Jamie Jones on April 24, 2021	Tab 2.12
	Received from Madison Smith on April 26, 2021	Tab 2.13

#### **Section 3: Party and Witness Statements**

The investigator(s) drafted each of the following party and/or witness statements after interviewing that individual. As evidenced by the party or witness signature at the bottom of each statement, each individual has reviewed their corresponding statement and confirmed its accuracy.

Carmen Escobedo......Tab 3.1
Akela Appleberry .....Tab 3.2
Jonathan Irving.....Tab 3.3

**Tab 3.2** 

# Jackson Lewis University Title IX Office Section 3: Party and Witness Statements

#### **Witness Statement of Akela Appleberry**

My name is Akela Appleberry, and I am a senior at Jackson Lewis University. On the evening of January 31, 2021, I was on duty at the "bell desk" of Stoddard Hall. The job of the bell desk attendant is to supervise the lobby and make sure that only residents and their guests go into the residential areas.

At around 10:00pm, Madison Smith came in. A girl that I didn't know seemed to be following her. Madison seemed pretty nervous, almost on edge. I thought that because she looked pale and was shaking slightly. She seemed to run toward Stoddard Hall and had a hard time swiping her student ID card to enter. The girl following her stuck her hand out and caught the door so she could enter behind Madison. I saw Madison walking quickly toward the elevators and hit the "up" button multiple times. Before she got in the elevator, I asked Madison if she was ok. She didn't answer me, but she saw the girl behind her and she said loudly, "stop following me, you're creeping me out and there's a reason I haven't responded to the 50 texts you sent in the past 2 days. I don't even know how you got my number." I thought that was strange, so I asked the girl to show me her student ID. She looked between Madison and me multiple times before she turned and ran out of Stoddard Hall.

Reviewed and signed: Akela Appleberry

#### **Section 4: Description of Other Relevant Evidence**

This section contains a description of other relevant evidence (in addition to the party and witness statements) deemed relevant by the investigator and, where applicable, it contains that relevant evidence itself (i.e., copies of relevant documents etc.).

This section also contains, compiled under Tabs 4.6 – 4.12, evidence that the investigator(s) deemed to be directly related to the allegations, but not relevant.

Finally, Tab 4.13 contains a description of potentially directly related and/or relevant evidence that either does not exist, could not be located, or that the parties and/or witnesses declined to provide.

#### **Section 4: Description of Other Relevant Evidence**

ITEM	SOURCE	DATE RECEIVED	DOCUMENTS (IF ANY)
Text messages between Madison Smith and Jamie Jones (from January 31, 2021 to February 15, 2021)	Madison Smith	3/22/2021	Tab 4.1
Text messages between Madison Smith and Jamie Jones (from January 31, 2021 to February 20, 2021)	Jamie Jones	3/24/2021	Tab 4.2
WhatsApp messages between Jamie Jones and Jonathan Irving (from February 1, 2021 to February 3, 2021)	Jonathan Irving	3/26/2021	Tab 4.3
Facebook Messenger messages between Madison Smith and Carmen Escobedo	Madison Smith	3/22/2021	Tab 4.4
Security camera footage from exterior of Stoddard Hall Clip 1: January 31, 2021, 9:52pm – 9:54pm Clip 2: February 1, 2021, 12:21am – 12:23am SecureViewLink	Campus Police	3/17/2021	Tab 4.5

Naturally limits conclusion drawing and facilitates relevance distinctions

Consistency

Advantages of the Sustained Excellence Method

Ease

Quality

## **JacksonLewis**

# Thank you.

## Contact Us



Susan D. Friedfel

**Principal** 

914-872-8027

Susan.Friedfel@jacksonlewis.com



Monica H. Khetarpal Principal

312-803-2529

Monica. Khetarpal@jacksonlewis.com

## **Legal Disclaimer**

Thank you for licensing our 2021-2022 Title IX Video Training Series (the "Series"). Your use of the Series is not a substitute for legal advice from an experienced attorney licensed to practice in your jurisdiction. The Series is being licensed to you as an aid to your consultation with outside legal counsel or in-house legal staff and experienced professionals. By making the Series available to you, we are not providing you with legal, accounting, or other professional advice or making recommendations regarding legal rights, duties, defenses, or strategies. Statutes, rules, regulations, administrative agency interpretations, and case law change and vary from court to court, agency to agency, state to state, and jurisdiction to jurisdiction. Understanding of the law is evolving rapidly in this area. This Series is our best attempt to summarize the current state of the law and is subject to change. If you are using the Series to develop policies or to make decisions, you should consider all appropriate facts and legal, operational, and business risks and consult with an experienced and knowledgeable attorney before taking any definitive actions. The focus of the Series is on addressing complaints of Sexual Harassment, as that term is defined under Title IX of the Education Amendments Act of 1972 and its implementing regulations ("Title IX"). Other federal, state, and local laws may apply but are outside of the scope of the Series. The examples used in the Series are fictional and any similarity to actual situations is unintentional. Title IX applies equally to all people of all genders, gender identities, and sexual orientations; any single example used in this Series is used for that purpose only. Portions of the Series may qualify as "attorney advertising" in some jurisdictions. Jackson Lewis, however, intends for it to be used only for educational and informational purposes.

#### No Unauthorized Use

The Series is licensed to you on a non-exclusive basis for your use. By purchasing and/or receiving the Series you agree to accept this limited license and become a licensee of proprietary Jackson Lewis-owned materials and accept all terms and conditions of this license and agree to abide by all provisions. No other rights are provided, and all other rights are reserved. The Series is proprietary and is licensed to the licensee only for the licensee's use. This license permits the licensee to use the Series personally and/or internally to the licensee's school for training purposes only. The Series may be used to train your Title IX team and thus is subject to 34 CFR Part 106.45(b)(10), requiring all written training materials to be posted publicly on your school's website. No other public display, sharing, or publication of the Series by a licensee/purchaser is permitted. You are not authorized to copy or adapt the Series, including both the recorded video component and the full set of written slides, without explicit written permission from Jackson Lewis, and no one may remove this license language from any version of the Series materials. Licensees will receive a link to the full set of written slides from Jackson Lewis. That link, and that link only, may be posted to the licensee's website for purposes of permitting public access of the written materials for review/inspection, only. Should any licensee post or permit someone to post any portion of the Series, including both the recorded video component and the full set of written slides, to a public website outside of the authorized link to the written slides, Jackson Lewis will send a letter instructing the licensee to immediately remove the content from the public website upon penalty of copyright violation. The Series may not be used for any commercial purpose except by Jackson Lewis.